ShoreTel 230/230g IP Phone Quick Reference

PHONE OPERATION

Place Calls

Use the Speakerphone or a Headset

Use the Directory

Make a Conference Call

Use the Intercom

Redial and Check Missed Calls

Dial Paging Extension

Answer Calls

Send a Call to Voice Mail

Divert a Call

Select a Ring Tone

Adjust Handset, Headset,

or Speakerphone Volume

Answer Call Waiting

Interact with Calls

Mute a Call

Place a Call On or Off Hold

Transfer a Call

Join Calls

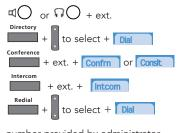
Park Calls

Unpark Calls

Change Call Handling Mode

Log In and Out of Workgroups

Adjust the Display Contrast

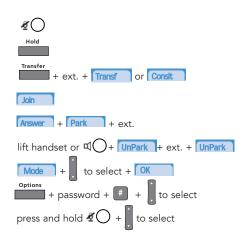


number provided by administrator lift handset or Answer or O or O





select appropriate call key



OFFICE ANYWHERE CODES

Transfer a call

Conference a call

Hold a call

Hang up

Access other star codes

+ (star code from below)

QUICK REFERENCE OF COMMON STAR CODES

Park a call

UnPark a call

Pick Up a Remote Extension

Pick Up the Night Bell

Use the Intercom

Barge In

Silent Monitor

Toggle the Hunt Group Status

Whisper Page

Change CHM and Forwarding

Change Extension Assignment

Unassign Extension Assignment

Assign Extension to External Number

TROUBLESHOOTING

View Phone Information

Reboot Your Phone

I-N-F-O +

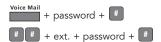
∦ + R-E-S-E-T + #

Note: For additional details on the information contained in this Quick Reference card, please consult the IP 230/230g User Guide.

VOICE MAIL

Log Into the Main Menu

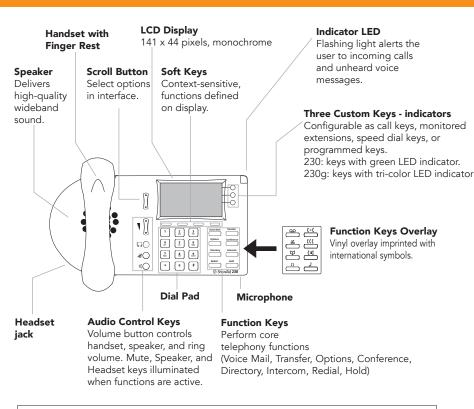
Log In from Another Extension



Note: For more information about voice mail features, please consult the Voice Mail Quick Reference.



ShoreTel 230/230g IP Phone Quick Reference



Note: You can connect a supported headset into the 230/230g IP Phone by plugging the headset into the headset jack at the left corner of the phone chassis. Contact your system administrator for details.

GUIDE TO LEDS

ShoreTel 230/230g IP phones provide visual cues to display operational status

230 IP Phone Operational signals

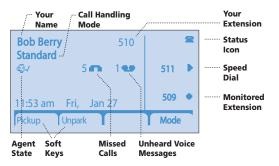
- Steady Green in use by you
- Blinking Green (Fast) on hold or call parked
- Blinking Green (Slow) incoming call

230g IP Phone Operational signals

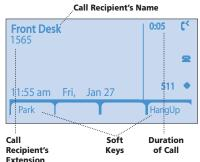
- Steady Green in use by you
- Blinking Green (Slow blink: 1s on/1s off) incoming call
- Dlinking Orange (Fast blink: .25s on/.25s off) on hold or call parked
- O Steady Orange extension's call handling mode set to Do Not Disturb
- Steady Red in use by other party (applies to BCA and Extension Monitor)

GUIDE TO STATUS ICONS

ShoreTel IP 230/230g Idle Interface



ShoreTel IP 230/230g Outbound Call





- Unheard Voice Messages
- Missed Calls
- Logged Into Workgroup
- **←** Logged Into Workgroup, In Wrap-Up
- **☑**X Logged Out of Workgroup

Custom Keys - Call

- On Hook
- G Off Hook
- Marive / Do Not Disturb
- Incoming Call (Animated)
- On a Call
- On a Conference Call
- Call On Hold / Parked
- Remote Hold

Custom Keys - Monitored Extension

- 🛖 Idle
- Marive / Do Not Disturb
- **●●** Unheard Voice Messages
- 🗬🏟 Do Not Disturb / Unheard Messages
- Incoming Call (Animated)
- . On a Call
- Incoming Call and On a Call
- On a Conference Call
- Call On Hold / Parked

Custom Keys - Speed Dial

Speed Dial Extension

